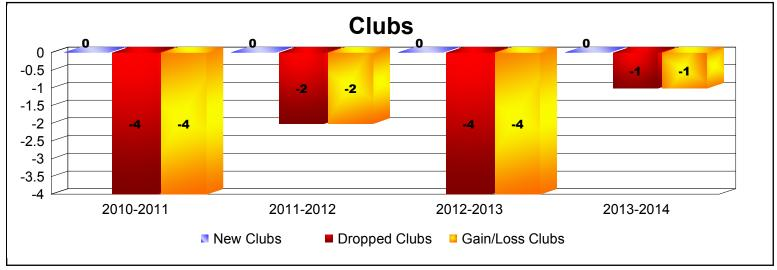
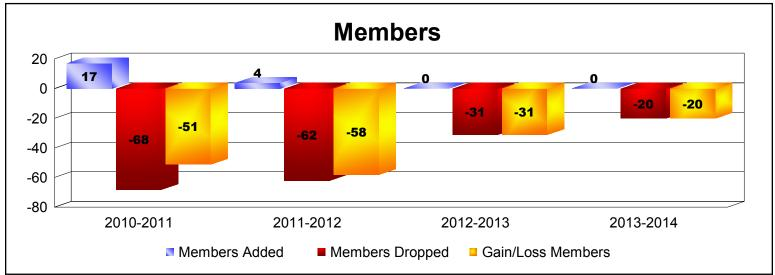
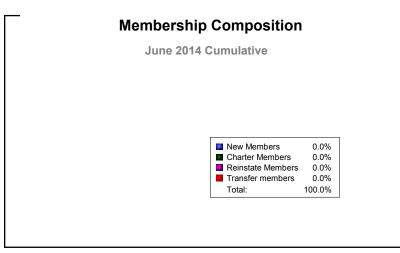
**Disbanded Districts**As of June 2014 Cumulative

Year	New Clubs	Dropped Clubs	Gain/ Loss Clubs	New Members	Charter Members	Reinstate Members	Transfer Members	Total Member Added	Total Members Dropped	Gain/ Loss Members
2010-2011	0	-4	-4	7	0	10	0	17	-68	-51
2011-2012	0	-2	-2	4	0	0	0	4	-62	-58
2012-2013	0	-4	-4	0	0	0	0	0	-31	-31
2013-2014	0	-1	-1	0	0	0	0	0	-20	-20
Average	0	-3	-3	3	0	3	0	5	-45	-40









MBR0065 Page 1 of 1 7/23/2015 9:11:59AM